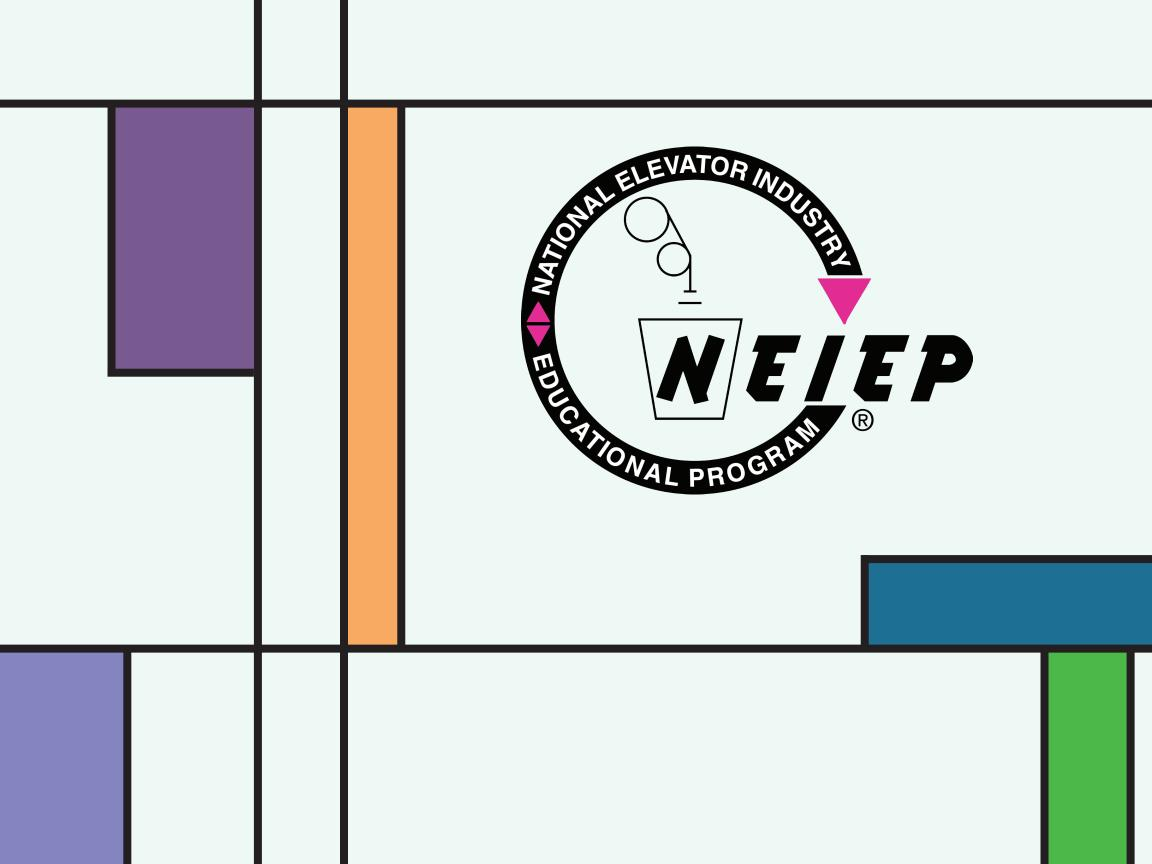
National Elevator Industry Educational Program



# **PROGRAM CATALOG**

Training Today For Tomorrow's Needs



#### Welcome to Elevator Education.

How do you become an Elevator Constructor? is a question commonly asked of those in our trade. Many are intrigued with the mechanics and technology of the equipment installed, repaired and maintained in our industry. The fact is that the skills required of every successful man and woman in our trade are comprised of a host of technical disciplines combined into one job. Electrical, plumbing, sheet metal, steel work, welding, electronics, rigging and hoisting are a few of the skills necessary to work as an Elevator Constructor. So where do you go to learn the trade? The National Elevator Industry Educational Program (NEIEP).



The Elevator Constructor members are among the most skilled and welltrained of all the building trades. How did they become so proficient? Enrollment and successful completion in the NEIEP program. The program incorporates independent study, classroom training and "hands-on" experiences culminating in a national certification exam. The National Elevator Industry Inc., and the International Union of Elevator Constructors recognize the need for extensive training to serve the needs of our ever-changing industry. Together, since 1967, they have provided support and direction for the focus of the program to better serve the industry.

This catalog is your guide to the courses offered by the National Elevator Industry Educational Program (NEIEP). On behalf of the NEIEP Staff, thank you for taking the time to review our curriculum.

Best wishes on your educational endeavors.

#### TABLE OF CONTENTS

#### CONTINUING EDUCATION COURSES

CE001	DC Generators and Motors	1
CE002	Solid State Theory and Application	1
CE003	Solid State Theory and Application II	1
CE004	Microprocessor Based Control	1
CE005	Solid State Motor Control	1
CE006	Hydraulic Controller Theory and Troubleshooting	1
CE007	Reroping Series	1
CE008	Customer Relations Series	2
CE009	Escalators Series	2
CE010	Door Operator Series	2
CE011	Meters Series	2
CE012	Maintenance	2
	CE012.1 Machine Room Maintenance	2
	CE012.2 Hoistway Maintenance	2
	CE012.3 Hydraulic Elevator Maintenance	3
CE013	Rack & Pinion	3
CE014	Traveling Cable Series	3
CE015	LULA Series	3
CE016	Asbestos	3
CE017	Safety Testing for Code Compliance	4
	CE017.1 Testing Traction Elevators	4
	CE017.2 Safety Testing for Hydraulic Elevators	4
CE018	Scaffolding Competent Person Course	4
CE019	Welder Training	4
CE020	Online Course in Signaling & Rigging	5
CE 021	Classroom-Based Course in Rigging	5
CE022	Financial Tools for the Trades	5
CE023	Harassment and Discrimination in the Workplace	5
	Advanced Hydraulic Valve Operation	5
CE025	Mechanic Review Eligibility Course	5
CE026	Arc Flash Safety in the Workplace	6
CE027	Virtual Escalator	6
CE030	CPR/First Aid/AED	6
CE031	Forklift Certification Course	6
CE032	Aerial Lift Certification Course	7
CE033	Introduction to Automated People Movers (APMs)	7
CE035	Virtual Code Courses	7
	2013 Hydro Code Course	7
	2013 Escalator Code Course	7
~ - ~ ~ ~	2013 Traction Code Course	7
CE036	Confined Spaces Awareness	8

CE037	Мо	tor Alignment Lab	8		
CE038	38 AC Motor Starters				
CE039	AC Motor Lab				
CE040	0 Drug and Alcohol Awareness in the Workplace				
CE041	E041 Multimeter Course				
CE042	Virt	tual Governor Lab	9		
CE044	Fre	ight Door Maintenance and Repair	9		
CE045	Esc	calator Step Index Training	10		
OS001	OS	HA 10	10		
OS002		HA 30	10		
The NEI	EP Ins	structor Training Institute (NITI) at Roger Williams University	11		
PROB	ΑΤΙΟ	NARY PROGRAM (NH002 NEW HIRE)	14		
TRAD	E SKI	ILLS 100	15		
Overvie	W		15		
110	-	OSHA 10 Certification: Introduction to OSHA	15		
120	-	Introduction to Safety in the Elevator Industry	15		
130	-	Safety During Construction, Installation, Service,			
		Repair, and Modernization	15		
140	-	American Heart Association Heartsaver® First Aid CPR AED	15		
150	-	SAIA: Competent Person Training for Framed Scaffolds	15		
155	-	SAIA: Training Program for Suspended Scaffolds	16		
160	-	Elementary Technical Mathematics:			
		Review of Basic Mathematic Concepts	16		
170	-	Elementary Technical Mathematics: Measurement	16		
180	-	Introduction to Installation Drawings	16		
185	-	Detail Drawings and Material Specifications	16		
HOIST	WA.	Y STRUCTURES 200	17		
Overvie			17		
205	_	Tools and Material Handling	17		
210	_	Rigging and Hoisting	17		
215	_	Introduction to Pit Structures	17		
220	_	Introduction to Guide Rails	17		
225	_	Guide Rail Installation	17		
230	-	Machine and Sheave Installation	18		
235	_	Elevator Control Equipment Installation	18		
240	-	Car and Counterweight Assembly	18		
245	-	Installing Suspension Means	18		
250	-	Inspecting and Replacing Suspension Means	18		

#### **ELECTRICAL FUNDAMENTALS 300**

Overvie	W		19
305	-	Review of Basic Mathematic Concepts	19
310	-	Working with Measurement Prefixes and Units	19
315	-	Fundamentals of Equations and Formulas	19
320	-	Ratio and Proportion	19
325	-	Electrical Safety	19
330	-	Basic Electricity	19
335	-	Understanding the Relationship Between	
		Voltage, Current, and Resistance	20
340	-	Basic Electrical Circuit Components	20
345	-	Series Resistive Circuits	20
350	-	Parallel and Series-Parallel Resistive Circuits	20
355	-	Magnetism and Electromagnetism	20
360	-	Alternating Current Theory	20



#### **ELECTRICAL THEORY & APPLICATION 400**

Overview

	-	
405	-	Introduction to Meters
405	-	Mini Electralab - Meters Experiments
410	-	Transformers
415	-	DC Generator and Motor Theory
420	-	Components of DC Motors and Generators
425	-	Types of DC Motors and Generators
430	-	AC Motors Theory
430	-	Motor Wiring Lab
430	-	AC Motors Lab
435	-	AC Motor Starter Theory
435	-	AC Motor Starter lab
440	-	Maintenance and Generator Maintenance and Repair

#### **INSTALLATION 500**

19

21

21

22

22

22

INSTA	LLA <sup>®</sup>	TION 500	23
Overvie	W		23
505	-	Planning, Piping and Wiring	23
510	-	Piping and Wiring the Machine Room and Hoistway	23
515	-	Piping and Wiring the Car	23
520	-	Start-Up Procedures	23
525	-	Passenger Elevator Door and Entrance Installation	23
530	-	Elevator Cab Assembly and Door Operators	23
535	-	Freight Elevator Doors and Gates	24
540	-	Freight Door Operators	24
545	-	Dumbwaiters	24
550	-	Machine Room Maintenance	24
555	-	Hoistway Maintenance	24
560	-	Asbestos Awareness	24
SOLID	STA	<b>NTE 600</b>	25
Overvie	W		25
605	-	Mathematics for Ohm's Law	25
610	-	Basic Components and Series and	
		Parallel Resistance	25
615	-	Magnetism, Electromagnetism, AC Theory and	
		Transformers	25

- 620 Capacitors and Capacitance 25 \_
- Inductors and Inductance 625 \_ 25 \_ Diodes 630 26 635 -Transistors and Thyristors 26 640 -Analog Integrated Circuits 26


26

Digital Integrated Circuits 645 -

POWE	R AI	ND LOGIC 700	27
Overvie	W		27
705	-	Introduction to Circuit Tracing	27
710	-	Relays & Timers	27
715	-	Power and Power Control	27
720	-	Logic Controls	27
725	-	Constant Pressure Push Button Systems and	
		Single Automatic Push Button Systems	27
730	-	Collective Systems	28
735	-	Hydraulic Controller Theory & Troubleshooting	28
740	-	Variable Voltage Selective-Collective Control Systems	28

#### **ADVANCED TOPICS IN ELEVATORS 800**

Overvie	W		29	
805	-	Installing and Servicing the Jack	29	
810	-	Piping and Temporary Operation	29	
815	-	Basic Hydraulic Theory	29	
820	-	Hydraulic Elevator Maintenance	29	
825	-	Escalator Components and Installation Procedures	29	
830	-	Moving Walk Components and Installation		
		Procedures	30	
835	-	Service, Maintenance, and Repair	30	
840	-	Residential and LULA Elevators	30	
845	-	Residential and LULA Platform and Chair Lifts	30	
850	-	Rack and Pinion Hoists	30	
ON-THE-JOB LEARNING (OJL)			31	
MECHANIC EXAMINATION				
NEIEP COLLEGE TRANSFER PROGRAMS			31	
COLLEGE OPTION COMPARISON CHART				



Explores the basics of DC generator and motor theory, as well as components and types of equipment encountered in the field. Describes processes for maintenance and service.

Instruction Hours: 36

Prerequisites: Electrical Fundamentals 300 and Electrical Theory & Application 400

Online: No Classroom: Yes

#### **CE002 Solid State Theory and Application**

Details the various concepts and components for solid-state theory and application: PC boards, diodes, transistors, thyristors, power supplies, and operational amplifiers.

Instruction Hours: 64

*Prerequisites: Electrical Fundamentals 300, Electrical Theory & Application 400 and Solid State 600* 

Online: No Classroom: Yes

#### **CE003 Solid State Theory and Application II**

Continues exploring solid-state theory and application and rounds out the coverage by exploring applicable number systems, gates, memory elements, and specialty devices.

Instruction Hours: 28

*Prerequisites: Electrical Fundamentals 300, Electrical Theory & Application 400 and Solid State 600* 

Online: No Classroom: Yes

#### **CE004 Microprocessor Based Control**

Introduces processor-based systems, microprocessors, peripheral circuits, and memory, as well as input/output and maintenance and servicing. *Instruction Hours: 24* 

*Prerequisites: Electrical Fundamentals 300, Electrical Theory & Application 400, Solid State 600 and Power & Logic 700* 

Online: No Classroom: Yes

#### **CE005 Solid State Motor Control**

Examines the theory and devices used in the design of a typical solid-state motor control, along with operation and troubleshooting. *Instruction Hours: 20* 

*Prerequisites: Electrical Fundamentals 300, Electrical Theory & Application 400, Solid State 600 and Power & Logic 700* 

Online: No Classroom: Yes

( NE)EP

#### CE006 Hydraulic Controller Theory and Troubleshooting

Reviews troubleshooting methods using the NEIEP 4-Stop Hydraulic Controller Lab. Includes eighty fault scenarios, each representing a separate trouble call that requires demonstration of a logical procedure for finding the fault. *Instruction Hours: 16* 

*Prerequisites: Electrical Fundamentals 300, Electrical Theory & Application 400, Solid State 600 and Power & Logic 700* 

Online: No Classroom: Yes

#### **CE007 Reroping Series**

Details the major procedures involved in reroping work. Covers inspecting ropes for defects, which includes wire rope inspection criteria, an explanation of rouging, a look at rope diameter, the process of ordering replacement ropes, and setting up the job with the customer. Addresses reroping configurations and rope replacement, including preparation for reroping, work site setup, tools and rigging equipment, car and counterweight setup and reroping procedures for 1:1 and 2:1 rope routing. Discusses socketing and shackling, which involves rope re-socketing, Babbitting and wedge clamps, rope length adjustments, rope tension adjustments, rope ID tags and the effects on load weighing.

Instruction Hours: 6

Prerequisites: Hoistway Structures 200

Online: No Classroom: Yes

#### **CE008 Customer Relations Series**

Discusses how Elevator Constructors present themselves to customers and the role of body language and personal habits in building customers' perceptions of Mechanics. Explores the art of communication with our customers: the communication process, listening skills, speaking skills, and questioning skills. Details strategies for interacting with customers.

Instruction Hours: 8

Prerequisites: None

Online: Yes Classroom: Yes

#### **CE009 Escalators Series**

Details escalator components and installation procedures, moving walk components and installation procedures, as well as maintenance and service on these installations.

Instruction Hours: 8

Prerequisites: Advanced Topics in Elevators 800

Online: No Classroom: Yes

#### **CE010 Door Operator Series**

Describes passenger elevator doors and entrance installations, elevator cab assembly and door operators, freight elevator doors and gates, and freight door operators.

Instruction Hours: 8

*Prerequisites: Electrical Fundamentals 300, Electrical Theory & Application 400, and Installation 500* 


Online: No Classroom: Yes

#### **CE011 Meters Series**

Explores the VOM multimeter, including measuring voltage, current, and resistance. Stresses meter safety, care of the multimeter, and protecting equipment. Addresses the line splitter, the precision shunt, and current conversions. Covers capacitors and inductors and applications of current and resistance measurements. Includes experiments on the mini Electra Lab. *Instruction Hours: 8* 

Prerequisites: Electrical Fundamentals 300 and Electrical Theory & Application 400

Online: No Classroom: Yes



#### **CE012 Maintenance**

Details all facets of elevator maintenance including the machine room and hoistway as well as hydraulic elevators.

#### CE012.1 Machine Room Maintenance

Highlights the more common areas of maintenance in traction elevator machine rooms and their accepted procedures, including customer relations skills, record keeping, and inventory management. Makes clear for apprentices to follow company procedures or policies where they exist. *Instruction Hours: 8* 

Prerequisites: Installation 500 and Advanced Topics in Elevators 800

Online: Yes Classroom: Yes

#### CE012.2 Hoistway Maintenance

Focuses on items common to most installations and their nearly universal periodic maintenance operations. Concludes with required testing procedures. Details code-required items for testing, along with traditionally accepted methods of performing these tests. *Instruction Hours: 8* 

Prerequisites: Installation 500 and Advanced Topics in Elevators 800

Online: Yes Classroom: Yes

#### CE012.3 Hydraulic Elevator Maintenance

Outlines common maintenance items and problem areas associated with hydraulic equipment, including motor starting and protection systems, noise reduction, belt maintenance, and valve and solenoid care. Examines the area of the pit and discusses safety issues of the jack, pit shutoff valve and hydraulic piping.

Instruction Hours: 8

Prerequisites: Installation 500 and Advanced Topics in Elevators 800

Online: Yes Classroom: Yes

#### **CE013 Rack & Pinion**

Explores the components of rack & pinion elevators as well as permanent and temporary installations, maintenance, repairs, and safety concerns associated with this specialty lift. *Instruction Hours: 8* 

Prerequisites: Advanced Topics in Elevators 800

Online: Yes Classroom: Yes

#### **CE014 Traveling Cable Series**

Discusses the use of traveling cables within the elevator industry. Details the fabrication, installation, and construction of various types and sizes of traveling cable. Explains proper handling and preparation of the cable for installation. Explores methods used to hang and protect traveling cable from undue wear and abrasion on all installations, from low- to high-rise applications. Presents methods of installing piping and wiring associated with the elevator car. *Instruction Hours: 8* 

Prerequisites: Installation 500

Online: No Classroom: Yes

www.neiep.org



#### **CE015 LULA Series**

Details all aspects of residential and limited use/limited access (LULA) lifts including a comparison of the different types and their installations, machine rooms and spaces, clearances, doors and entrances, types of drive power, major components and more. Covers stairway lifts and discusses stairway types and standard sequence of installation as well as system components and equipment options. *Instruction Hours: 16* 

Prerequisites: Advanced Topics in Elevators 800

Online: Yes Classroom: Yes



#### **CE016 Asbestos**

Provides a brief history of asbestos use in the United States, when asbestos finally became regulated and the progression of more stringent exposure limits up to and including the ban on the use of Asbestos-Containing Material (ACM). Explains how Elevator Constructors can protect themselves and their families from exposure. Presents current OSHA and EPA regulations and discusses workers' rights to access the results of required testing for ACM use and abatement. *Instruction Hours: 4* 

Prerequisites: None

Online: Yes Classroom: Yes



(RE)EP

#### **CE017 Safety Testing for Code Compliance**

Details safe inspection procedures for traction and hydraulic systems. Designed for those with previous instruction in NEIEP material and experience in the field.

#### **CE017.1 Testing Traction Elevators**

Identifies the steps of category one and category five safety testing procedures for traction elevators. Explains the purpose of the safety testing process to prepare for annual and five-year inspections. Describes how to conduct annual and five-year safety tests for traction elevators. *Instruction Hours: 8* 

*Prerequisites: Electrical Fundamentals 300, Electrical Theory & Application 400, and Advanced Topics in Elevators 800* 

Online: Yes Classroom: Yes

#### CE017.2 Safety Testing for Hydraulic Elevators

Outlines the testing procedures required for hydraulic elevators and lists the tools needed for testing. Discusses system pressures and identifies the procedures for categories one, three, and five testing of hydros. Includes examples of test forms.

Instruction Hours: 8

*Prerequisites: Electrical Fundamentals 300, Electrical Theory & Application 400, and Advanced Topics in Elevators 800* 

Online: Yes Classroom: Yes

#### **CE018 Scaffolding Competent Person Course**

Provides competent person training for framed scaffolds including erecting and dismantling framed scaffolding. Details procedures for observing, correcting, and preventing hazards associated with framed and suspended scaffolding. Elevator constructors who successfully complete this course receive a Competent Person certification and a Hazardous Awareness certification.

Instruction Hours: 12

Prerequisites: None

Online: No Classroom: Yes

#### **CE019 Welder Training**

Identifies welding terms and definitions. Demonstrates safe work habits in the welding environment. Describes the parts and types of welds and weld joints. Explains how to interpret basic welding symbol information. Details the process of SMAW machine set-up, joint preparation, root pass, cover pass, and cap and backing bar removal. Prepares students to identify the necessary steps and acquire the skills to pass the 3G/4G welding certification in accordance with AWS D1.1 Structural Steel Code. Recognizes AWS SMAW certification procedure specifications. Culminates in 3G and 4G welding certification for successful challengers.

NEIEP provides welder training to all interested Elevator Constructors through a systematic program of deploying Mobile Welder Training Units. All elevator constructors wishing to participate in this program will be required to fill out an application available on the Online Training and Licensing page at neiep.org under Additional Training. Part I of the application process includes completion of the Online SMAW course.

Instruction Hours: 40

#### Prerequisites: Online SMAW Course

Online: No Classroom: Yes



#### **CE020 Online Course in Signaling & Rigging**

Covers signaling and rigging basics. CE020 is a prerequisite for CE021: Signal Person & Rigger Level II Prep Course – a classroom-based course with a hands-on rigging component, which will prepare you to challenge the Certified Signal Person & Rigger Level II Exam content. Please contact your Local to find out when and where CE021 will be held in your area. While you may use your CE020 Certificate of Completion to register for the Certified Signal Person & Rigger Levels I & II (CSPR-1/2) Exam at <u>www.elevatorcspr.org</u>. NEIEP strongly recommends completing BOTH CE020 (online) and CE021 (classroom) courses to ensure you are thoroughly prepared to challenge this rigorous exam.

Instruction Hours: 8

Prerequisites: None

Online: Yes Classroom: No

#### **CE 021 Classroom-Based Course in Rigging**

Developed in collaboration with the Crosby Group, includes a hands-on rigging component as preparation for challenging the Certified Signal Person & Rigger Levels I & II (CSPR-1/2) exam content. Visit <u>www.elevatorcspr.org</u> to learn more about earning a Certified Signal Person & Rigger Levels I & II card through this ANSI-accredited Personnel Certification program. Instruction hours: 20

Prerequisites: CE020 Online Course in Signaling & Rigging

Online: No Classroom: Yes

#### **CE022 Financial Tools for the Trades**

Provides an easy-to-understand overview of topics that are especially important in this economy, including: creating and sticking to a budget; reading and understanding credit reports; managing debt and fixing your credit; setting up an emergency fund in case you get laid off; and planning for long-term goals like buying a house, saving for your kids' college funds or your own retirement.

Instruction Hours: 8 Prerequisites: None

Online: Yes Classroom: Yes

# CE023 Harassment and Discrimination in the Workplace

Introduces the Title VII Civil Rights Act and explains what constitutes sexual harassment and the speech that harassment law restricts. Explores barriers to resolutions and strategies to exhibit respect in the workplace. Discusses what constitutes discrimination. Explores strategies for making the most of diversity in the workplace and beyond.

Instruction Hours: 2

#### Prerequisites: None

Online: Yes Classroom: No

#### CE024/S Advanced Hydraulic Valve Operation—Adjustment and Troubleshooting

Covers the design, functioning, operation, and adjustment of various types of hydraulic valves, together with methods of performing required testing. Stresses safe work practices throughout. Comprised of a manual with unit examination and three lab books for hands-on learning. All enrollees will explore the first two lab exercises. The third lab guides enrollees on the use of the Hydraulic Valve Simulator available in some locations. Instruction Hours: 12 (16 with Simulator)

Prerequisites: Advanced Topics in Elevators 800

Online: No Classroom: Yes (Available in Spanish)

#### **CE025 Mechanic Review Eligibility Course**

Offers students a thorough review of all eight semesters of NEIEP apprenticeship to prepare for the Mechanic Examination. Maintains exam eligibility for students through their participation in active hours of classroom training.

Instruction Hours: 72

Prerequisites: All apprenticeship semesters 100-800

Online: Yes Classroom: Yes

www.neiep.org

#### **CE026 Arc Flash Safety in the Workplace**

An arc flash is a sudden, unexpected discharge of electricity that travels through the air between conductors, or from a conductor to ground. This short circuit releases enormous amounts of energy as light and heat. This course gives Elevator Constructors the knowledge and awareness they need to avoid the calamities that can and do result every day from a lack of training. *Instruction Hours: 8* 



#### Prerequisites: None


Online: Yes Classroom: No

#### **CE027 Virtual Escalator**

This interactive course allows students to explore the complex inner workings of an escalator through a 3D computer model. Highlights structure and functions of a typical escalator installation. Details the components and assemblies of the escalator and how they work within the escalator framework. Introduces students to the names, locations, and functions of the major mechanical and electrical escalator components. Uses generic names when discussing components, since this nomenclature can be different from one manufacturer to another. Provides a solid foundation in escalator system functionality no matter the company on the nameplate.

Instruction Hours: 24

Prerequisites: None Online: Yes Classroom: No



#### CE030 CPR/First Aid/AED

As part of our continuing emphasis on safety in the workplace, NEIEP offers a certification that includes first aid, adult CPR, child CPR, and the use of Automated External Defibrillators (AEDs). Offered in conjunction with the American Heart Association. All course instructors are AHA Heartsaver® trained and certified.

Classes are open to all active members, including probationary apprentices. Instructors can create classes of no more than nine and no less than three students at a time. All necessary training materials are provided. Classes are usually conducted in one day, and after completion of a written exam, students are certified through the AHA. After all paperwork is returned to NEIEP, certification cards are sent out electronically to the student's email, along with login information for the AHA website. This allows students instant access to both their credentials and lifesaving information from the AHA. *Instruction Hours: 8* 

Prerequisites: None

Online: No Classroom: Yes

#### **CE031 Forklift Certification Course**

Benefit-eligible members should take advantage of NEIEP's certification offering on the safe operation of the forklifts commonly found on work sites.

Identifies hazards associated with the use of a forklift, key points from code standards, and site-specific rules and procedures for operating a forklift safely. Students will complete an assessment of safe forklift operation knowledge with a score of 80% or higher, and they will be able to state the procedure for becoming qualified to safely operate another forklift with different controls, fuel systems, and attachments. *Instruction Hours: 8* 

Prerequisites: None Online: No Classroom: Yes



#### **CE032 Aerial Lift Certification Course**

After completing the Aerial Work Platform Safe Operation Training Program, participants will be able to identify hazards associated with the operation of an aerial work platform. They will be able to identify key code-related points as well as procedures for operating an aerial work platform safely. Students will complete an assessment of knowledge covering aerial work platforms with a score of 80% or higher, and they will be able to state the procedure for becoming qualified to operate another aerial work platform with different controls, fuel systems, configurations, and attachments. *Instruction Hours: 8* 

#### Prerequisites: None

Online: No Classroom: Yes

# CE033 Introduction to Automated People Movers (APMs)

Discusses APM systems in use today, with a specific emphasis on systems installed at airports. Describes the history of APMs, covering origins, the beginnings of modern systems, and subsequent developments throughout the latter half of the twentieth century up to present day. Explores the different types of APM systems configurations, including single-lane, duallane, single loop, double loop, and pinched loop. Covers APM control systems, with a focus on Automated Train Control (ATC) systems and subsystems. Details a basic sequence of operations for a generic APM. *Instruction Hours: 8* 

#### Prerequisites: None

Online: Yes Classroom: No



#### **CE035 Virtual Code Courses** 2013 Hydro Code Course

Provides a unique virtual experience for exploring hydraulic elevators with a focus on the code requirements that govern them. Students are placed in a virtual representation of the work environment where they will maneuver to all parts of the equipment. Covers the ASME A17.1 2013 code for traditional hydraulic elevators, with code references regarding hydraulic elevator pits, hoistways, machine rooms, and cabs. *Instruction hours: 10* 

#### Prerequisites: None

Online: Yes Classroom: No

#### 2013 Escalator Code Course

Provides a unique virtual experience for exploring escalators with a focus on the code requirements that govern them. Students are placed in a virtual



representation of the work environment where they will maneuver to all parts of the equipment. Covers the ASME A17.1 2013 Code for Escalators as well as ASME A17.2-2014 Guide for Inspection of Escalators. *Instruction hours: 8* 

Prerequisites: None

Online: Yes Cl

Classroom: No

#### 2013 Traction Code Course

Provides a unique virtual experience for exploring overhead geared, overhead gearless, basement geared and machine room-less traction elevators with a focus on the code requirements that govern them. Covers the most relevant aspects of ASME A17.1-2013 Safety Code for Elevators and Escalators for overhead, basement, and MRL installations as well as A17.2-2014 Guide for Inspection of Elevators, Escalators, and Moving Walks. Students enrolling in the online course will find themselves in a virtual representation of the work environment where they can maneuver to all parts of the equipment.

Instruction hours: 8

Prerequisites: None

Online: Yes Classroom: No

Course Catalog

#### **CE036 Confined Spaces Awareness**

Confined spaces can pose dangers in the work environment for Elevator Constructors, including entrapment, ventilation issues, or accidents involving electrical or mechanical equipment. This course provides an overview of the new Confined Spaces in Construction standard, 29 CFR 1926. This new ruling is compared to the older Confined Spaces in General



Industry Standard, 29 CFR 1910. After successfully completing the course, students will have a greater awareness of safe work practices for confined spaces.

#### Instruction hours: 6 Prerequisites: None Online: Yes Classroom: No

#### **CE037 Motor Alignment Lab**

Competent motor alignment is a valuable skill not to be overlooked by Elevator Constructors. Motor alignment, or tramming, is the operation of bringing the shaft centerlines of the motor and machine into alignment. The Motor Alignment Lab ensures that this important work does not fall away from the skillset of IUEC members. Covers three types of motor misalignment: *Angular misalignment* occurs when the motor is set at an angle to the driven equipment. *Parallel misalignment* occurs when the two shaft centerlines are parallel but not in the same plane. *Combination misalignment* occurs when the motor shaft suffers from angular as well as parallel misalignment. Course participants will have the opportunity to explore methods, tips, and techniques to remedy these tramming troubles with the use of a specially designed lab that simulates the real-world experience.

After completing the course, students will be able to:

- 1. Assess job scenario and perform proper pre-alignment procedures
- 2. Demonstrate three different methods for motor alignment—"Rim and Face," "Feeler Gauge," and "Dual Drum"—to manufacturer specs
- 3. Demonstrate pulley alignments to manufacturer specs using the straight-edge technique
- 4. Perform belt tensioning to meet manufacturer specs

#### Instruction hours: 12

Prerequisites: None

Online: No Classroom: Yes (Available in Spanish)

#### **CE038 AC Motor Starters**

Covers multiple ways to connect and start an AC motor, including across-theline and Wye-Delta configurations. Explores how to construct reversing circuits and how to perform a mod to replace Wye-Delta with a soft starter. Describes troubleshooting methods for all of the circuits.

Instruction hours: 20

Prerequisites: Electrical Fundamentals 300 and Electrical Theory & Application 400

Online: No Classroom: Yes (Available in Spanish)

#### **CE039 AC Motor Lab**

Explores the proper connections of all AC motor types, from three-lead to twelve-lead. Discusses motor theory and the testing of motors that may have faults such as open or shorted windings.

Instruction hours: 16

Prerequisites: Electrical Fundamentals 300 and Electrical Theory & Application 400

Online: No Classroom: Yes

#### CE040 - Drug and Alcohol Awareness in the Workplace

Focuses on the safety hazards that substance abuse can create on a jobsite. Offers examples and resources for members who might want to support someone who struggles with a substance abuse issue. For more information on benefits and support, visit the IUEC's Member Assistance Program at: https://bit.ly/3Ct2dLQ

Instruction hours: 2

Prerequisites: None

Online: Yes Classroom: No



#### **CE041** Multimeter Course

Details safe and proper handling of a multimeter to produce accurate, useful measurements.



Comprised of six lessons with 26 specific learning objectives covering the following topics:

Lesson 1. Multimeter Orientation Lesson 2. Around the Dial Lesson 3. Advanced Measurement Modes Lesson 4. Extending Capabilities Lesson 5. Choosing a Multimeter Lesson 6. Inspection and Maintenance

Culminates with a final exam and provides a certificate upon successful completion with an exam score of 80% or higher.

Instruction hours: 3

Prerequisites: None

Online: Yes Classroom: No

#### **CE042 Virtual Governor Lab**

Simulates governor testing procedures in a virtual environment. Focuses on Category 1, Category 5, and Acceptance testing procedures as outlined by ASME A17.1, and simulates tripping speed, pull-through, and force to activate tests.

Designed by IUEC subject matter experts to function exactly as it would in the field. Provides familiarity with special tools, interpreting ASME A17.1 charts, and governor testing procedures.

Instruction hours: 2

Prerequisites: None

Online: Yes Classroom: No

# CE043 Virtual Hydraulic Controller Theory and Troubleshooting

Reviews troubleshooting methods using the Virtual Hydraulic Controller Lab (VHCL). Includes numerous fault scenarios, each representing a separate trouble call that requires demonstration of a logical procedure for finding the fault.

Instruction Hours: 16

*Prerequisites: Electrical Fundamentals 300, Electrical Theory & Application 400, Solid State 600 and Power & Logic 700* 



#### **CE044 Freight Door Maintenance and Repair**

Examines details of freight door systems. Discusses maintenance procedures and repairs for landing doors and car doors, power and manual doors, interlocks, chains and linkages, lubrication, retiring cams, door operators and controllers. Explores freight door troubleshooting, including a chart that details possible solutions to different problems.

Instruction Hours: 8

Prerequisites: none

Online: No Classroom: Yes



#### **CE045 Escalator Step Index Training**

Provides a template for performing periodic step index testing. Explores the differences in equipment type and installations that may require a need to alter the test procedure. Details guidelines that ensure proper testing and that may reduce injuries and equipment.

#### Instruction hours: 6

Prerequisites: None

Online: Yes Classroom: No



#### OS001/0S001G OSHA 10

#### CONSTRUCTION • GENERAL INDUSTRY

The 10-hour OSHA course provides basic awareness training on the recognition, avoidance, abatement, and prevention of workplace hazards. Successful completion provides the OSHA 10 certificate. *Instruction Hours: 10* 

#### Prerequisites: None

Online: Yes Classroom: Yes



#### OS002/0S002G OSHA 30

CONSTRUCTION • GENERAL INDUSTRY

The 30-hour OSHA course provides training on an expanded list of safety topics associated with workplace hazards, including the recognition, avoidance, abatement, and prevention of workplace hazards. Also provides overview information regarding OSHA, including workers' rights, employer responsibilities, and how to file a complaint. Successful completion provides the OSHA 30 certificate.

#### Instruction Hours: 30

Prerequisites: None

Online: Yes Classroom: Yes

#### The NEIEP Instructor Training Institute (NITI) at Roger Williams University

The NEIEP Instructor Training Institute (NITI) supports all of our classroom educators, including those who are new to the role as well as those who have been teaching for years. Two levels of certificate are offered (a Certificate in Classroom Instruction and a Master Certificate in Classroom Instruction). Our regimen of training for instructors includes core and advanced levels of train-the-trainer, workshops on the full array of classroom labs, as well as a professional development online course for our veteran educators. On average, typical NEIEP instructors receive a minimum of 64 training hours in the course of their careers instructing IUEC members. This level of training deserves its own credential, and that's precisely what each successful NEIEP instructor is entitled to.

#### Requirements for certificate program completion:

#### Certificate in Classroom Instruction

- Instructor Orientation Course (online)
- Basic Train the Trainer Course (classroom)
- Advanced Train the Trainer Course (classroom)
- One Lab Workshop (classroom)


#### Master Certificate in Classroom Instruction

- All requirements listed above for the standard certificate
- Instructor Professional Development Course (online)
- One additional Lab Workshop (classroom)



S



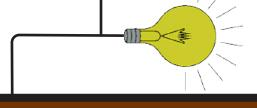


REQUIRED COURSES	HOURS
NH0002 New Hire Probationary Program	72
Semester 100 Trade Skills	72
Semester 200 Hoistway Structures	72
Semester 300 Electrical Fundamentals	72
Semester 400 Electrical Theory & Application	72
Semester 500 Installation	72
Semester 600 Solid State	72
Semester 700 Power & Logic	72
Semester 800 Advanced Topics in Elevators	72
Total Related Training Hours	648
OJL Hours (2,000 per year)	8,000













# NHOO2 NEW HIRE PROBATIONARY PROGRAM

New Apprentices serve a 12-month probationary period. During the first six months, they are required to successfully complete a probationary training course provided by NEIEP (NH002). All organized Apprentices are also required to complete NH002. Probationary Apprentices who have not completed NH002 are not eligible to attend RC semester training.

Unit 1: Introduction to Training & Awareness

Unit 2: Safety for Basic Tools & Tasks

Unit 3: Working Safely

Unit 4: Harassment & Discrimination in the Workplace

Unit 5: Financial Tools for the Trades

Unit 6: Customer Relations

Unit 7: Tools for Success: Critical Skills for the Construction Industry

Unit 8: Elevator Industry Work Preservation Fund for New Hires

#### **TRADE SKILLS 100**

#### **Overview**

Apprentices who complete this semester are certified OSHA 10, hold a CPR card from the American Heart Association, and may challenge SAIA's Scaffolding certification. The NEIEP units in this course build a framework for these safety certifications, concentrating on basic mathematics, measurement, and on-the-job safety training.

#### **Trade Skills 110**

#### **OSHA 10 Certification: Introduction to OSHA**

Promotes safety culture though peer training. The training is participatory, hands-on, and tailored for elevator constructors. The 10-hour training program is primarily intended for entry level workers and covers an overview of the hazards a worker may encounter on a jobsite. Training emphasizes hazard identification, avoidance, control and prevention.



#### **Trade Skills 120**

#### Introduction to Safety in the Elevator Industry

Apprentices will recognize industry specific hazards, as well as identify proper safety equipment, PPE, and safety procedures associated with common power and hand tools as well as basic self-protective procedures and how to protect against potential environmental hazards on the jobsite. The importance of and need for lockout/tagout (LOTO) is stressed throughout the unit.



#### **Trade Skills 130**

#### Safety During Construction, Installation, Service, Repair, and Modernization

Considers the need for barricades and overhead protection, workers' rights and responsibilities, hazards specific to dumbwaiters, escalators and moving walks, and the importance of lockout/tagout (LOTO). Identifies hazards that might pose a threat to other workers and the public and describes steps that can be taken to mitigate those hazards. Includes a hands-on lab where apprentices identify and demonstrate safety gear given to them on the jobsite.

100

SKILLS

 $\mathbf{\alpha}$ 

(RE)EP

#### **Trade Skills 140**

#### American Heart Association Heartsaver<sup>®</sup> First Aid CPR AED

Taught by AHA certified instructors, this unit teaches students critical skills needed to respond to and manage an emergency until medical professionals arrive. Covers first aid; choking relief in adults, children, and infants; and what to do for sudden cardiac arrest in adults, children, and infants.



#### **Trade Skills 150**

#### Scaffold and Access Industry Association's (SAIA) Competent Person Training for Framed Scaffolds

SAIA's Competent Person Training trains on the skills needed to erect and dismantle framed scaffolding and provides the knowledge to observe, correct, and prevent hazards associated with framed scaffolding and its use. Apprentices who successfully complete this course receive a Competent Person certification.

#### **Trade Skills 155**

#### Scaffold and Access Industry Association's (SAIA) Training Program for Suspended Scaffolds

Provides the knowledge to observe, correct, and prevent hazards associated with suspended scaffolding and its use. Apprentices who successfully complete this course receive a Hazardous Awareness certification.



#### Trade Skills 160

#### Elementary Technical Mathematics: Review of Basic Mathematic Concepts

Covers basic math operations with whole numbers, fractions, decimals and percentages and also covers the order of operations, how to calculate area and volume, and powers and roots.

#### Trade Skills 170

#### Elementary Technical Mathematics: Measurement

Presents methods for how to approximate numbers, use vernier and micrometer calipers, perform basic operations for measurements, how to calculate relative error and percent of error, and how to read scales.

#### Trade Skills 180

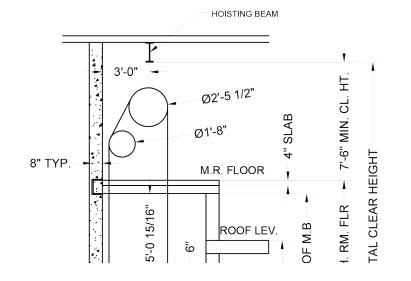
#### Introduction to Installation Drawings

Covers the basic elements found on a print then describes the different drawing methods such as orthographic projections and three-dimensional views. Explores the types of working drawings and job abstracts used in the industry, emphasizing the final layouts, which are the prints used for all installations. Includes PDF prints of final layouts for a geared traction installation and a hydraulic installation.

#### Trade Skills 185

#### Detail Drawings and Material Specifications

Explores the mechanical drawings (custom, marked-up, standardized, and component) that give details about equipment installation or specific components. Includes descriptions of different classes of fits and the ways to measure clearances and tolerances. Also covers different types of threads, fasteners, and locking devices found on the job. Culminates with information on how to conduct a proper survey.



### **HOISTWAY STRUCTURES 200**

#### **Overview**

Course 200 continues where course 100 left off in the instruction of fundamentals. It progresses to the basic structures of an elevator starting from the pit up.

#### **Hoistway Structures 205 Tools and Material Handling**

Part one provides information on how to use basic tools, such as wrenches, screwdrivers, ladders and scaffolds. Part two describes the different types of handling equipment encountered on the job and the proper methods for moving, handling, and storing materials.





#### **Hoistway Structures 210**

**Rigging and Hoisting** 

Introduces basic knots and different types of ropes used in the industry with a focus on safety and best practices. Apprentices will explore typical rigging devices such as chains, slings, hooks, and shackles. Concludes with a section on setting up hoist supports and how to properly conduct the rigging procedure through hand and audible signals.

#### **Hoistway Structures 215**

#### Introduction to Pit Structures

Demonstrates how components in an elevator pit are used and how to install them. Details the importance of elevator pit maintenance.

#### **Hoistway Structures 220**

#### Introduction to Guide Rails

Defines the purpose of guide rails, the more common types of rails and sizes used, and some of the components and tools necessary for their installation.



#### **Hoistway Structures 225**

#### **Guide Rail Installation**

Apprentices learn the installation process for guide rails from initial unloading to final alignment. Introduces important safety information when working in the hoistway. Presents the proper procedures for handling and storage including the differences between T-rail and formed rail preparation. Details initial steps of installation and emphasizes how to properly set and plumb the hoistway and rails. Describes how to compensate for building compression and alignment of the rails using the proper gauges and tools.

(Re)er

#### **Hoistway Structures 230**

#### Machine and Sheave Installation

Covers basic information about the types of machines, sheaves, and beams found in the industry. Provides procedures for typical geared and gearless machine installations with deflector and secondary sheaves. To assist the apprentice, oversized prints accompany the installation procedures. Discusses additional installation procedures, including machine room floors for machines above and below, as well as installation procedures for MRLs. Describes different overhead sheave installations.

#### **Hoistway Structures 235**

#### **Elevator Control Equipment Installation**

Introduces general machine room installation and safety requirements. Covers major components including governors, selectors/encoders and control panels. Each topic includes functional descriptions as well as installation information.

#### **Hoistway Structures 240**

#### Car and Counterweight Assembly

Familiarizes apprentices with car types, car assembly, car frame components, and car frame installation procedures; as well as counterweight theory, counterweight components, and counterweight assembly.

Identifies different types of safeties and describes their operation. Explains why compensating ropes and chains are used. Calculates the amount of weight needed to counterbalance an elevator car. Explains and describes the purpose and operation of a seismic derailment system.



#### **Hoistway Structures 245**

#### Installing Suspension Means

Details the different types of ropes and belts that suspend the elevator car in the hoistway. Describes how suspension means are used in the industry, along with proper handling procedures. Presents details on wire seizing, socketing, embedment methods, and the use of rope wedge clamps. The procedures are based on current ASME Code. Concludes with descriptions of typical suspension means and compensation rope/chain installation procedures.

#### **Hoistway Structures 250**

#### Inspecting and Replacing Suspension Means

Explores in detail the major procedures involved in re-roping and re-belting work. Topics include wire rope and belt inspection criteria, lubrication of wire rope, rouging, rope stretch, rope diameter, the process of ordering replacement ropes and belts, and setting up the job with the customer. Details work site setup, tools and rigging equipment, car and counterweight setup, tensioning and re-belting/re-roping procedures for both 1:1 and 2:1 configurations.





#### **ELECTRICAL FUNDAMENTALS 300**

#### Overview

Course 300 starts with an in-depth review of mathematics needed for electrical fundamentals. This course exposes the apprentice to basic electrical theory as applied to direct current and alternating current.

#### **Electrical Fundamentals 305**

#### **Review of Basic Mathematic Concepts**

Covers basic operations for whole numbers, fractions, decimals, percentages, and roots as a foundation for later concepts. Explores exponential and scientific notation, as well as direct and inverse proportions.



#### **Electrical Fundamentals 310**

#### Working with Measurement Prefixes and Units

Introduces the metric system including length, mass and weight, volume and area, time, current, temperature, as well as metric and U.S. conversion.

#### **Electrical Fundamentals 315**

#### Fundamentals of Equations and Formulas

Apprentices will learn how to solve equations, as well as work with equations that contain variables, parentheses, formulas, and solve reciprocal formulas using a calculator.

#### **Electrical Fundamentals 320**

#### **Ratio and Proportion**

Details how to express ratios, solve proportions, and understand how to write inverse variations.

#### **Electrical Fundamentals 325** Electrical Safety



Introduces basic concepts of electricity. Apprentices must be aware of the hazards of working with power, both in general as well as more specifically within the elevator trade. Engages the learner in recognizing, evaluating, and controlling hazards associated with electrical work.

#### **Electrical Fundamentals 330**

#### **Basic Electricity**

Discusses the composition of matter and how it affects electricity. Explores important concepts such as current, voltage, and resistance. Prepares apprentices to tackle problems in basic electricity and to develop an understanding of the interrelationships between current, voltage, and resistance.

#### **Electrical Fundamentals 335**

# Understanding the Relationship Between Voltage, Current, and Resistance

Applies apprentices' understanding of equations to the relationship between voltage, current, and resistance. Ensures accuracy in performing calculations using the Ohm's Law formula. Concludes with descriptions of equipment that is used to automatically measure unknown values—ammeters, voltmeters, and ohmmeters.

#### **Electrical Fundamentals 340**

#### **Basic Electrical Circuit Components**

Describes the practical aspects of basic electricity. Familiarizes apprentices with common wiring diagram symbols so they understand the connection between the wiring diagram and the components that comprise control circuits in the elevator industry. Explores resistors in detail. Presents information on fuses and circuit breakers.

#### **Electrical Fundamentals 345**

#### **Series Resistive Circuits**

Introduces the voltage and current relationship that exists in a series electrical circuit using Kirchhoff's Laws and the application of Ohm's Law. Explores the different methods used to determine voltage, current, and resistance for series electrical circuits.

#### **Electrical Fundamentals 350**

#### Parallel and Series-Parallel Resistive Circuits

Examines the relationship between voltage and current that exists in parallel and series-parallel electrical circuits using Kirchhoff's Laws and the application of Ohm's Law.

Provides several methods for determining voltage, current, and resistance for parallel and series-parallel circuits.

#### **Electrical Fundamentals 355**

#### Magnetism and Electromagnetism

Describes basic magnetic concepts, including the Domain Theory of Magnetism. Presents magnetic properties to give the apprentice an understanding of how different materials can be used. Expands on the basic magnetic principles and shows how useful magnets can be created through electricity. Concludes with examples of how these principles are applied in the industry.



#### **Electrical Fundamentals 360**

#### **Alternating Current Theory**

Expands on fundamental concepts of AC. Describes basic sine waves and their components. Demonstrates ways to determine the value of the sine wave peak and peak-to-peak amplitudes using either average or effective calculations. Describes how to apply Ohm's Law to alternating current. Covers multiphase alternating current generation. Explains Wye and Delta configurations, as well as phase relationships. Details additional waveforms, including square, rectangular, triangular, and sawtooth waves.

#### **ELECTRICAL THEORY & APPLICATION 400**

#### **Overview**

Course 400 puts theory to work by instructing apprentices in electrical applications. The course covers vital electrical components, real world measurements, and includes hands-on and virtual labs to reinforce apprentices' classroom instruction.

#### **Electrical Theory & Application 405**

#### Introduction to Meters

Explores the basic functions of the DMM multimeter, including measuring voltage, current, and resistance. Identifies aspects of meter safety, care of the multimeter, and protecting equipment. Discusses the characteristics of the digital multimeter, as well as the clamp-on meter. Covers reactive circuit elements-capacitors and inductors-and then addresses practical applications of both current and resistance measurements. Includes a meters lab book supplement, with experiments to be performed on the mini Electra Lab.



#### **Electrical Theory & Application 405 Lab**

#### Mini Electralab - Meters Experiments

Challenges apprentices with hands-on lab work to test voltages with meters, measure AC and DC current, measure AC and DC current with a clamp-on ammeter. Measure and check resistors, capacitors, and diodes.

#### **Electrical Theory & Application 410**

#### Transformers

Demonstrates how alternating current (AC) is distributed in elevator systems. Presents fundamental theory on the properties of mutual inductance. Describes the elementary transformer including the ratio of transformation, power ratings, and step-up and step-down transformers. Concludes with troubleshooting procedures for open primary and secondary windings and tips for determining partially shorted windings.

#### **Electrical Theory & Application 415**

#### DC Generator and Motor Theory

Explores magnetism and the basic laws that affect magnetic materials. Employs the elementary generator to demonstrate how magnetic fields interact with a moving wire loop and monitors the output to show how we develop AC voltage from 360 degrees of rotation. Describes commutation to convey how an AC generator can be changed to produce DC at the output. Describes how to purify and increase the DC levels from the generator. Concludes with a clear description on counter electromotive force (CEMF) and its effects on armature current.

#### **Electrical Theory & Application 420**

#### **Components of DC Motors and Generators**

Challenges apprentices to apply their knowledge of DC motors beyond theory. Begins with the main frame which acts as a support and magnetic path for the DC machine. Covers armature core construction, including the type of laminations and windings. Describes the commutator, ventilation, and the types of bearings used. Concludes with general guidelines on how to properly disassemble and assemble a DC machine.



WELE

#### **Electrical Theory & Application 425**

#### Types of DC Motors and Generators

Introduces the two general types of generator configurations: separatelyexcited and self-excited fields. Presents information on the different types of DC motors. Details the methods of DC hoist motor control including rheostatic starting. Introduces the basic loop circuit between the hoist motor armature and the generator armature. Describes how generator fields can be precisely controlled to directly affect the speed and direction of the hoist motor. Details the various small DC machines used throughout the industry such as door motors, regulators, excite rs, and tachometers.

#### **Electrical Theory & Application 430**

#### **AC Motors Theory**

Introduces apprentices to the fundamentals of AC motor theory. Describes how rotation occurs in the common three-phase wire-wound and squirrel cage induction motors. Covers single-phase AC motors and some of the different methods used to develop a rotating field.

#### **Electrical Theory & Application 430 Lab**

#### AC Motor Wiring Lab

Provides practical topics related to generators and motors. Begins with general information about cleaning and inspecting DC machines. Presents material on commutators and brushes, and how to troubleshoot commutator problems. Describes how to replace and adjust the brushes to get the optimum performance from the machine. Describes how to troubleshoot grounds, open circuits, and shorts using meters and meggers. Includes procedures for recovering if the exciter loses residual magnetism.

#### **Electrical Theory & Application 430 Lab**

#### AC Motors Lab

Explores the proper connections of all AC motor types, from three-lead to twelve-lead. Discusses motor theory and the testing of motors that may have faults such as open or shorted windings.

#### **Electrical Theory & Application 435**

#### AC Motor Starter Theory

Covers the code that relates to the wiring, starting and protecting AC motors.

#### **Electrical Theory & Application 435 Lab**

#### AC Motor Starter Lab

Covers multiple ways to connect and start an AC motor, including acrossthe-line and Wye-Delta configurations. Explores how to construct reversing circuits and how to perform a mod to replace Wye-Delta with a soft starter. Describes troubleshooting methods for all of the circuits.

#### **Electrical Theory & Application 440**

#### Maintenance And Generator Maintenance And Repair

Provides practical topics related to generators and motors. Begins with general information about cleaning and inspecting DC machines. Presents material on commutators and brushes, and how to troubleshoot commutator problems. Describes how to replace and adjust the brushes to get the optimum performance from the machine. Describes how to troubleshoot grounds, open circuits, and shorts using meters and meggers. Includes procedures for recovering if the exciter loses residual magnetism.

#### **INSTALLATION 500**

#### Overview

Course 500 takes the apprentice from a simple platform and bare hoistway to the piping, planning, and wiring of the elevator system. It also provides the information needed to install any type of door system. It finishes with an overview of preventative and scheduled maintenance.

#### **Installation 505**

#### Planning, Piping and Wiring

Describes the fundamentals of construction wiring. Presents various wiring tools, materials, and methods. Explains the necessary electrical code sections. Details suggested methods for organizing and recording essential data. Includes a non-technical discussion of wire sizes.

#### **Installation 510**

#### Piping and Wiring the Machine Room and Hoistway

Explains the installation of the electrical raceways that contain the elevator wiring system. References the National Electrical Code (NEC) sections relevant to wiring throughout the unit. Stresses proper use of tools and safety equipment. Instructs apprentices on the proper technique for bending conduit to produce a tidy, well-ordered installation. Details methods for grounding and bonding. Describes best practices for dealing with wet and hazardous locations.

#### **Installation 515**

#### Piping and Wiring the Car

Explores how and why the elevator industry uses traveling cables. Details the fabrication, installation, and construction of various types and sizes of traveling cables. Stresses the proper handling and preparation of the cable for installation. Describes methods used to hang and protect traveling cables from undue wear and abrasion on all installations, from low to high rise applications. Concludes with methods of installing piping and wiring associated with the elevator car.

#### **Installation 520**

#### Start-Up Procedures

Describes procedures to ensure maximum safety for the mechanic as well as the elevator equipment during the critical start-up phase, when power is applied to the system after wiring.

#### **Installation 525**

#### Passenger Elevator Door and Entrance Installation

Introduces elevator hoistway entrances and doors including car doors. Describes the principles of operation of the various types of doors in use today, such as passenger elevators and service elevators that carry passengers. Details the tools, equipment, materials, and hardware necessary for the installation of passenger elevator entrances and doors. Presents some of the codes applicable to elevator entrance and door work.

# g rs bls, ce

#### **Installation 530**

#### Elevator Cab Assembly and Door Operators

Describes the installation steps for passenger elevator cabs, doors, and operators and details the basic components that make up the car door operator and door assembly. Defines the types of operators—direct current open and closed loop, in line resistance control of AC operators, open and closed loop operators, and linear induction motor operators. Concludes with general descriptions of the types of door operating mechanisms, gate switches, and door protective devices found on passenger elevator cars.

#### **Installation 535**

#### Freight Elevator Doors and Gates

Presents information on the various types of hoistway doors used today, including freight loading and requirements for handling material on and off the platform. Covers the installation procedures from initial hoistway survey to the final checks necessary for putting the doors into operation. Describes how each motor is activated and how braking is applied. Details the gate assembly, including the gate, types of operators, related components, and the retiring cam.

#### **Installation 540**

#### **Freight Door Operators**

Describes the operation and repair of freight elevator doors, interlocks, and the retiring cam. Emphasizes safety and ASME code requirements. Details car gates, bi-parting freight doors, individually motorized doors, master control, interlocks, retiring cams, repairs, and annual tests.



#### **Installation 545**

#### Dumbwaiters

Examines differences between the two major types of dumbwaiters: powered dumbwaiters and dumbwaiters with automatic transfer devices. Includes significant ASME code requirements where applicable. Describes the installation procedures required for power-operated dumbwaiters. Details the door operator circuits. Demonstrates one type of gate and hoistway door opening and closing using master operation.

#### **Installation 550**

#### Machine Room Maintenance

Highlights the more common areas of maintenance in traction elevator machine rooms and their accepted procedures, including customer relations skills, record keeping, and inventory management. Makes clear for apprentices to follow company procedures or policies where they exist.



#### **Installation 555**

#### **Hoistway Maintenance**

Focuses on items common to most installations and their nearly universal periodic maintenance operations. Concludes with required testing procedures. Details code-required items for testing, along with traditionally accepted methods of performing these tests.

#### **Installation 560**

#### Asbestos Awareness

Provides a brief history of asbestos use in the United States, as well as information on different U.S. regulations. Presents current OSHA and EPA regulations in detail, as well as workers' rights concerning access to the results of the various tests that are required when ACM is being used or abated.

#### **SOLID STATE 600**

#### Overview

Course 600 pulls the apprentice back into the electrical world of solid-state electronics. Details solid-state components and uses hands-on labs to build apprentices' electrical repertoire.

#### Solid State 605

#### Mathematics for Ohm's Law

Reviews the necessary math skills needed to understand electrical concepts and includes comprehensive review of technical material covered in Basic Electricity, including Ohm's Law.

#### Solid State 610

#### Basic Components and Series and Parallel Resistance

Discusses controller components, then looks at safety with electrical tools. Examines circuit overloads, short circuits, and fuses. Covers series, parallel, and seriesparallel circuits in detail.



#### Magnetism, Electromagnetism, AC Theory and Transformers

Continues the review of the tools necessary to analyze AC waveforms, including phase relationships and frequency assessment. Defines Magnetism and Electromagnetism with respect to application. Examines transformers and their related formulas. Assesses apprentices' theoretical knowledge as they troubleshoot transformer failures.

#### Solid State 620 Capacitors and Capacitance

Explores the basic theory of capacitors, as well as the different types used in the industry. Examines capacitor operation, showing how they charge and discharge. Describes how capacitors react in AC circuits, presented using simple math examples. Provides guidance on how to troubleshoot problems caused by shorts, leaks, or opens.



( WELE

#### Solid State 625 Inductors and Inductance

Presents the basic theory of inductors and inductance. Describes the fundamentals such as factors affecting inductance, CEMF, units of measurement, and how they are rated. Reveals how inductors are used in DC and AC circuits. Supports theory with elevator-related examples such as brake circuits, field windings, AC solenoids, and line noise suppressors. Describes the process for testing inductors. Presents methods for isolating open, externally shorted, and internally shorted windings.

#### Solid State 630

#### Diodes

Explores diodes and their related components. Describes how diodes work and provides practical examples of how they are used in AC and DC elevator circuits. Details Zener diodes, varistors, light-emitting diodes (LEDs) and photodiodes. Describes how each of these items performs specialized functions in elevator circuits. Applies theory with simple, common examples.



#### Solid State 635


#### **Transistors and Thyristors**

Examines two important analog components, transistors and thyristors, starting with basic theory on the transistor with an emphasis on biasing. Describes typical uses of transistors as well as how to properly test for failures. Covers basic circuit operation as related to thyristors. Details the most common use of SCRs in direct drive controllers. Presents techniques for troubleshooting thyristor problems.

#### Solid State 640

#### Analog Integrated Circuits

Details how the power supply converts AC to DC, then filters and regulates the output voltage. Describes techniques for troubleshooting analog ICs. Concludes with fundamentals of how operational amplifiers work and are used in the industry.



#### Solid State 645

#### **Digital Integrated Circuits**

Describes the use of digital ICs. Reviews the differences among the decimal, binary, and hexadecimal numbering systems. Defines the seven basic digital gates used in all digital ICs. Includes truth tables to reveal how the circuit operates for any given input. Concludes with a description of digital integrated circuits and how to handle and maintain the boards on the job.

#### **POWER AND LOGIC 700**


#### Overview

Course 700 introduces apprentices to the fundamental circuits found in elevator control systems. Apprentices learn basic control logic through complex logic and troubleshooting.

#### Power & Logic 705

#### Introduction to Circuit Tracing

Explores the history of elevator development, wiring diagrams and the symbols used to represent elevator and electrical components. Concludes with some general but important troubleshooting philosophy and techniques.



#### Power & Logic 710 Relays & Timers

Describes two very important elements used in elevator controllers: relays and timers. Details how relays are constructed and includes valuable tips on troubleshooting relay problems. Defines the different types of timers used in elevator controls, including the early dashpot and thermal timers and the more common capacitor timing circuits. Concludes with troubleshooting hints for timers.

#### Power and Power Control

Examines primary distribution systems which feed controllers. Describes main line disconnects and fuses and includes troubleshooting hints to isolate problems. Details the different types of motor control systems found throughout the industry, including AC drives, hydraulic control, Ward Leonard configuration, static drives and the variable voltage, variable frequency (VVVF) drives. Addresses motor protection against overloads and phase reversal as well as the different brakes used on the hoist motors.

#### Power & Logic 720 Logic Controls

Describes selector circuits, which control the operation of the logic functions. Discusses dump switches, jump/notch selectors, synchronous selectors, and solid-state selectors. Defines logic functions: call registration, direction selection, starting, stopping, call cancellation, and door operator control. Examines common safety circuits found in the industry: primary safety circuits, door safety circuits, and safety features for special conditions.

#### Power & Logic 725

# Constant Pressure Push Button Systems and Single Automatic Push Button Systems

Presents two fundamental types of elevator control systems: Constant Pressure Push Button (CPPB) and Single Automatic Push Button (SAPB) control. Applies power control and logic functions to CPPB and SAPB control. Introduces apprentices to reading larger prints before moving on to more complex systems.

( WELE

#### Power & Logic 730

#### **Collective Systems**

Describes the use of hydraulic collective system prints. Details Wye-Delta starting and the low oil timer associated with the collective print. Introduces firefighters' service. Analyzes the functions of Phase I and Phase II operation. Includes for reference the complete unit on firefighters' service from the ASME code.



#### Power & Logic 735

#### Hydraulic Controller Theory & Troubleshooting

Sharpens troubleshooting skills and reinforces knowledge of hydraulic controller theory with a hands-on lab. Uses up to eighty possible fault scenarios to represent trouble calls to demonstrate logical procedures for finding faults.

#### Power & Logic 740

#### Variable Voltage Selective-Collective Control Systems

Introduces Selective-Collective Controls for simplex and duplex installations. Challenges apprentices to trace the circuit through various circuits and relay contacts. Refines diagram reading skills and familiarizes apprentices with the selective-collective control used in either simplex or duplex operations. Includes information on high-speed and group controls.



#### **ADVANCED TOPICS IN ELEVATORS 800**

#### Overview

Course 800 details hydraulic elevators and the non-traditional sectors of the industry. Escalators, residential lifts, and rack and pinion are the other main topics of this course.

#### **Advanced Topics in Elevators 805**

#### Installing and Servicing the Jack

Relates a brief history of the first hydraulic elevators. Compares hydraulic elevators with traction elevators. Discusses safety guidelines for drilling elevator jack holes and installing hydraulic elevators. Describes the typical steps for hydraulic elevator installation, as well as the proper ways to unload, handle, and store materials on the jobsite. Details the installation of the cylinder (handling, rigging, plumbing, corrosion protection, and backfilling). Defines the basic parts of the jack and describes the installation of the plunger.

#### **Advanced Topics in Elevators 810**

#### Piping and Temporary Operation

Explains location and placement of the hydraulic power unit and completion of the oil line. Describes assembly of the car sling and the steps necessary to achieve a safe, temporary running platform for convenience in completing work in the hoistway. Outlines techniques and guidelines for cutting and threading pipe. Discusses grooved joint piping. Explains the various types of pumps. Defines specifications of oils used with hydraulic elevators.



#### **Advanced Topics in Elevators 815**


#### **Basic Hydraulic Theory**

Describes how mechanical advantage is gained in fluids using Pascal's Law. Presents calculations of area and volume necessary to apply Pascal's Law and reviews the mathematics involved. Describes the design, function, operation, and adjustment of the various types of hydraulic valves, together with methods of performing the required tests.

#### **Advanced Topics in Elevators 820**

#### Hydraulic Elevator Maintenance

Outlines common maintenance items and problem areas associated with hydraulic equipment, including motor starting and protection systems, noise reduction, belt maintenance, and valve and solenoid care. Examines the area of the pit and discusses safety issues of the jack, pit shutoff valve and hydraulic piping.



#### **Advanced Topics in Elevators 825**

#### **Escalator Components and Installation Procedures**

Explores moving walk and escalator installation. Details the necessary equipment to conduct the lifts and the proper handling gear for safe execution of the work. Describes the major components found on a typical escalator, including the truss, motors, track systems, step arrangements, and balustrades. Provides an example of the electrical control circuit. Includes a step-by-step procedure for installing and assembling a two-segment escalator.

(NE)EP

#### **Advanced Topics in Elevators 830**


#### Moving Walk Components and Installation Procedures

Introduces moving walk components and installation. Details the major components found on a typical moving walk, including the truss, motors, track systems, treadway arrangements, and balustrades. Explores an example of the electrical control circuit. Includes a step-by-step procedure for installing the upper and lower truss and assembling the intermediate section. The installation coincides with the NEIEP Moving Walk Final Layout included in the Print Package for Escalators and Moving Walks.

#### **Advanced Topics in Elevators 835**

#### Service, Maintenance, and Repair

Addresses contract service—detailing the types of service and maintenance normally performed on an escalator under contract—as well as troubleshooting—exploring the type of work performed on a call back.



#### **Advanced Topics in Elevators 840**

#### **Residential and LULA Elevators**

Outlines procedures for professional and safe installation of home elevators. Compares limited use/limited application (LULA) elevators with residential elevators. Describes all the elevator components in depth, before moving into installation and safety.

#### **Advanced Topics in Elevators 845**

#### Residential and LULA Platform and Chair Lifts

Details the specifics for platform and chair lifts, focusing on safety and code requirements. Describes major stairway chair lift components, providing details for each piece of equipment, including how to assemble the track, the recommended electrical installation sequence, seat installation and adjustment, and maintenance. Details different system components, covering drive units, rack and pinion, aircraft cable design, and safeties. Summarizes different equipment options, such as fire alarm integration and required testing.



#### **Advanced Topics in Elevators 850**

#### **Rack and Pinion Hoists**

Explores the installation and maintenance of rack and pinion hoists. Details code requirements governing installations. Describes all the components of a rack and pinion elevator. Discusses temporary and permanent installation, repairs, and safety when working with these systems.



## **ON-THE-JOB LEARNING (OJL)**

**Description:** During their participation in On-the-Job Learning Hours, apprentices work under the close supervision of a licensed Elevator Constructor Mechanic to apply concepts learned in the related training classroom to actual field work.

- 1<sup>st</sup> Year OJL Hours: 2,000
- 2<sup>nd</sup> Year OJL Hours: 2,000
- 3<sup>rd</sup> Year OJL Hours: 2,000
- 4<sup>th</sup> Year OJL Hours: 2,000
- Total OJL Hours: 8,000

NEIEP follows the national guidelines for Apprenticeship Standards. As a registered apprenticeship program, it is aligned with the necessary required standards. Apprentices must maintain successful enrollment and participation in their NEIEP semester courses concurrently with their On-the-Job Learning Hours. Apprentices must abide by the Disciplinary Code for Apprentice Training with regard to their active participation in classroom and OJL hours at all times.

#### **MECHANIC EXAMINATION**

Upon completion of all required courses, specified practical assessments, and at least 8,000 hours of OJL, apprentices are eligible to sit for the capstone Mechanic Examination. Completion of apprenticeship and ascendance to the status of Elevator Constructor Mechanic is contingent upon successfully challenging the Mechanic Examination.

#### **NEIEP COLLEGE TRANSFER PROGRAMS**

NEIEP graduates choose to continue their education beyond the apprenticeship program for a variety





you've always wanted a college degree but thought you'd never have the time or the opportunity. Maybe you started college years ago and never finished. Maybe you're a NEIEP Instructor who wants to sharpen your skills as an educator. Maybe you'd like

to advance in your career and are looking for something to give you an edge over your competition.

NEIEP has joined in partnership with several colleges and universities to provide college credit for the work you completed as a student in the NEIEP Apprenticeship Training program. By taking advantage of these, you can receive college credit for your classroom-based course work as well as your On-The-Job Learning Hours.





ОМАНА

So which of our college options is right for you? We recommend you take some time to review all of the options on the following pages and determine which is the best fit for your unique situation.







# **COLLEGE OPTION**

This chart provides an overview of college transfer programs available for NEIEP graduates. All tuition costs listed should be considered approximate for the current school year, may change without notice, and do not include additional student fees.

Degree Program(s) Offered	NEIEP Transfer Credit Assessment
Associates in Applied Science (Online)	45 (no additional transfer credit)
Bachelors in Individualized Studies (Low-residency)	52 (also accepts transfer/military/prior learning credit)
Associates and Bachelors (Online) in a variety of programs	38 (will also accept additional transfer credits)
Transcript only. TESU will "bundle" NEIEP credits to transfer.	38
Associates in Construction Craft Professional	24 (also accepts transfer/military credits)
Bachelors in Construction Management (Online)	42 (will also accept additional transfer credits)
Bachelors in Project Management (online); OR Associates in Engineering Technology (in person at New England campuses only)	38 toward BS in Project Management; 20 toward AAS in Engineering Technology
Bachelors in Multidisciplinary Studies (BMS)	36; also accepts additional transfer credits from other colleges
Associates and Bachelors Degrees (classroom- based and online)	Up to 38; varies by college. Contact colleges directly for more information.
	Associates in Applied Science (Online)   Bachelors in Individualized Studies (Low-residency)   Associates and Bachelors (Online) in a variety of programs   Transcript only. TESU will "bundle" NEIEP credits to transfer.   Associates in Construction Craft Professional   Bachelors in Construction Management (Online)   Bachelors in Project Management (online); OR Associates in Engineering Technology (in person at New England campuses only)   Bachelors in Multidisciplinary Studies (BMS)   Associates and Bachelors Degrees (classroom-

# COMPARISON CHART

Please verify all transfer credit requirements and tuition and fee information with your college's Admissions Office before enrolling in a degree program. Don't forget to check with your company to see if they offer tuition reimbursement as part of your benefits package – a number of companies do.

Credits Needed to Complete Degree	Tuition Cost Per Credit (as of 7/2021)	
AAS: 15, all online. Visit: <u>https://bit.ly/ivytechneiep</u>	Between \$150 - \$300. See <u>https://bit.ly/ivytuitionneiep</u>	
<b>BA: 45–68,</b> depending on incoming transfer credits. Must attend 1-week residency @ VT campus at the start of each semester. Visit: <u>https://bit.ly/goddardneiep</u>	Between \$580 – \$727. See <u>https://bit.ly/goddardtuitionneiep</u>	
<b>AA/AS</b> : <b>15-22</b> ; <b>BA/BS</b> : <b>45-82</b> , depending on incoming transfer credits. Visit: <u>https://bit.ly/thomasedneiep</u>	Between \$399 – \$544. See <u>https://bit.ly/thomasedtuitionneiep</u>	
This depends on your unique situation. Visit <u>https://bit.ly/thomasedptoneiep</u>	N/A. Credit banking fee of \$400 applies.	
<b>AA/AS</b> : <b>15-36</b> , depending on incoming transfer credits. Visit: <u>https://bit.ly/ccbaltineiep</u> and search for "Construction Craft Professional"	Between \$122-\$372. See <u>https://bit.ly/ccbaltituitionneiep</u>	
<b>BA</b> : <b>36-78</b> , depending on incoming transfer credits. Visit: <u>https://bit.ly/rowanneiep</u>	Between \$367-744. NABTU scholarships available. See <u>https://bit.ly/rowantuitionneiep</u>	
<b>BS</b> : <b>90 or fewer</b> ; <b>AS</b> : <b>40 or fewer</b> , depending on incoming transfer credits. Visit: <u>https://bit.ly/wentworthneiep</u>	Between \$785-\$1,160. Tuition discount for IUEC members may be available. See <u>https://bit.ly/wentworthtuitionneiep</u>	
<b>BMS</b> : <b>84 or fewer</b> , based on incoming transfer credits from other colleges. Visit: <u>https://bit.ly/uomahaneiep</u>	Between \$235-\$1,082. See <u>https://bit.ly/uomahatuitionneiep</u>	
Varies by college. Contact colleges directly for more information.	Varies by college. Contact colleges directly for more information. See <u>https://bit.ly/uslabortuitionneiep</u>	


(NEPP

# **CONTACT NEIEP**

Headquarters: 11 Larsen Way Attleboro Falls, MA 02763


Website: neiep.org Admin: support@neiep.org

T: (800) 228-8220 F: (508) 699-2495





m.neiep.org



Copyright© 2021 National Elevator Industry Educational Program





NEIEP Headquarters Eleven Larsen Way, Attleboro Falls, MA 02763 (800) 228-8220 neiep.org



NEIEP Training Center 555 Jefferson Blvd, Warwick, RI 02886 (800) 228-8220 neiep.org



Place Union Bug Here

REV202

